

# Reom

72" X 42" X 24" Oval Whirlpool and Bath



### **Features**

- 72" x 42" x 24" Oval Whirlpool and Bathtub
- Deep bathing well
- Hydro-V™ back jet system: Six jets massage the shoulder blades, upper and middle back muscles and the bottom two spinning jets for your lower back
- Swirl-way<sup>®</sup> jets adjustable in both direction and flow. Creates
  a broad, circular pattern of water and warm air for a deep venturi
  therapeutic massage.
- Cable operated drain in Color-Match, Chrome, Everbrass (PVD), Brushed Nickel and Oil Rubbed Bronze
- Powerful pump system creates an invigorating whirlpool action
- Dual air controls for the ultimate jet power control
- Trim finish in your choice of Color-Match, Chrome, Everbrass (PVD), Brushed Nickel and Oil Rubbed Bronze
- Outstanding protection Mansfield<sup>®</sup> Limited Ten Year Warranty
- Available in Standard and Premium Colors (Consult Price Book for specific colors)

Organic design, clean lines, and intuitive function turn any bathroom into one's personal getaway spa. Featuring a deep bathing well with the Hydro-V<sup>TM</sup> back jet system with clean sharp lines and integral armrests. A fourteen jet system gives the bather all that's needed in hydro-massage therapy.

Model No.	Description	Approx. Wt.
5599	72" x 42" x 24" Oval bath. Specify color and options when ordering.	110 lbs. (50 kg)
5099BAS	72" x 42" x 24" Basic package oval whirlpool. Specify color and options when ordering.	130 lbs. (59 kg)
5099LUX	72" x 42" x 24" Luxury package oval whirlpool. Specify color and options when ordering.	130 lbs. (59 kg)
5099SEN	72" x 42" x 24" Sensory package oval whirlpool. Specify color and options when ordering.	130 lbs. (59 kg)



# Reo

### 72" X 42" X 24" Oval Whirlpool and Bath

# Swirt-way


### Features & Upgrades

### **Basic Package**

- SimpleTouch™ 3 button control
- Single speed pump
- · Grab bars on selected models
- Pillows
- · Color-match trim

### Luxury Package

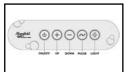
- SensaSelect™ 5 button control
- Variable speed pump
- Remote control
- Grab bars on selected models
- Pillows
- · Chromatherapy mood lights system
- In-line heater
- Metal trim upgrades



⊕⊕⊝⊛

### Sensory Package

- SensaSelect™ 5 button control
- Variable speed pump
- PowerPillow<sup>™</sup> neck jet pillow
- Remote control
- Grab bars on selected models
- Pillows
- · Chromatherapy mood lights system
- In-line heater
- · Metal trim upgrades

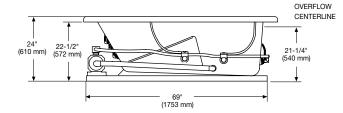






### **Technical Information**

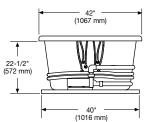
# 72" (1828 mm) 62-3/4" (1594 mm) 50" (1270 mm) AIR CONTROLS SUCTION DRAIN SLOPE 1/4\*/FT. 9 JETS LIGHT (254 mm)



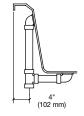
### No apron available on this model.

Pump locations are shown for clarity.

**Note:** Install this product according to the installation guide.



Rough-in measurements may vary 1/4" (+/-)



PLUMBING ROUGH-IN

INSTALLER NOTE: DUE TO THE FREEFORM SHAPE
OF THIS TUB IT IS RECOMMENDED THAT THE TUB
BE ON THE JOBSITE BEFORE MAKING THE FINAL
CUT OUT FOR DROP IN INSTALLATION.

## **Specifications**

Dimensions 72" x 42" x 24"

Material Acrylic, fiberglass reinforced

**Construction** Self-contained, pre-plumbed whirlpool bath

with heat-bent rigid PVC pipe, mounted on a

pre-leveled base

Pump Motor Single or variable speed, 120 volt, 60 HZ, 12.5

amps, single phase premounted

Electrical Requirements Lux.-Sen.: Two separate 120 volt, 20 AMP, GFCI

protected circuits

Basic: One separate, 120 volt, 20 AMP, GFCI outlet

Number of JetsFourteenAir Volume ControlTwo

Water Capacity 90 gal. max., 75 gal. min. (341 liters/284 liters)

Floor Loading 47 lbs./sq. ft. (229 kg/m²)

Shipping Weight (whirlpool) 180 lbs. (82 kg)
Shipping Weight (bath) 160 lbs. (73 kg)
Warranty Limited Ten Year

These dimensions are nominal and subject to change without notice.

When tested for compliance to the requirements of ANSI A112.19.7M for "Whirlpool Bath Appliances" and ANSI Z124.1.2M "American National Standard for Plastic Bathtub and Shower Units", the tested units are found to comply and are acceptable for listing under IAPMO R & T.

Certified for permanent electrical connection only.



